

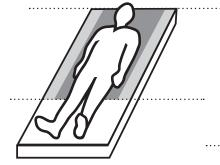
# Sheets for all occasions •Sliding sheets •Draw sheets •Sliding draw sheets •Incontinence protection •Mattress covers etc

# Sheet guide


Choose the correct sliding zone on the sheet depending on user function.



Sliding zone Hip: For more active/lighter users who only need the sliding function at hip level.



Sliding zone Head–Hip: For less active/heavier users who need the sliding function from hip level and up.



Sliding zone Head–Feet: For users who are passive/in need of more intensive care where the sliding function is required under the entire body.

## Choose the correct sliding sheet based on bed width.



90 cm <i>35.4"</i>	105 cm <i>41.3"</i>	120 cm 47.2"	140 cm <i>55.1"</i>	

Bed width

The mattress dimensions are important for optimising the sliding surface of the sheet and stimulating the activity of the user.

For our draw sheets and sliding draw sheets, there is no recommended mattress width.

## Find the correct function.



#### Incontinence protection

Incontinence protection is a washable incontinence sheet placed on top of an ordinary sheet and/or other bedding. Incontinence protection is available with or without a sliding surface on the bottom. The material is highly absorbent and distributes liquid over a larger surface.



#### Handle

Some sliding draw sheets are also equipped with handles that can be connected to lifts. This facilitates easier positioning, takes care of lower body hygiene and facilitates harness attachment.



#### Elastic

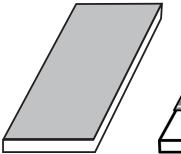
Sliding sheets with this symbol have elastic that is pulled over the mattress. Other sheets have side sections that are tucked in under the mattress.

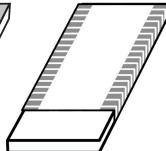
## Care instructions.

Choose the right product bearing in mind the care instructions.



#### Select the correct combinations.



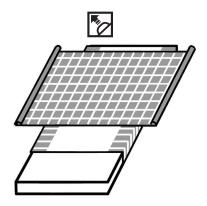


**Mattress cover** with barrier layer. Placed on the top of the mattress.

Sliding sheet. Satin for the centre section and non-slip material for the side sections. Slide in the direction of the pattern.



Sliding sheet + draw sheet. Facilitates turning and reduces the heat from the satin of the sliding sheet. Slide in the direction of the pattern.



Sliding sheet + sliding draw sheet. Both the sheets have sliding surfaces on both the bottom and the top. Slide in the direction of the pattern.

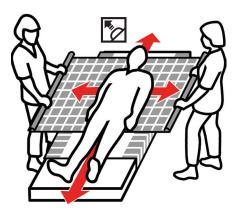
#### How to use the combinations.



For patients able to turn over on their own, often a sliding sheet that improves the slide in the zones where this is needed is sufficient.

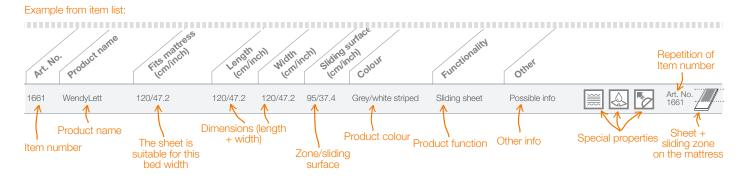


A combination of a sliding sheet and a draw sheet is used when the user is less active, heavier/requires more intensive care.



The combination of a sliding sheet and a sliding draw sheet is used when the user is passive, heavy/ in need of more intensive care. This combination is often used with a lift, during hygiene work and when attaching a harness.

## Find the right sheet.



#### WendyLett portfolio



Our WendyLett products are our patented high-quality systems designed to facilitate repositioning higher up in bed, turning and minor repositioning in bed.

Together, Handicare's three WendyLett sheets constitute a well thought out system of sliding and draw sheets that complement each other and contribute to making day-to-day life easier for both users, healthcare professionals and private carers.

#### WendyLett Sliding Sheet

WendyLett is a satin sliding sheet. Sliding takes place sideways, in the direction of the stripes. WendyLett is for users who have trouble turning over in bed. WendyLett has a smooth centre section, which means very little energy is required to turn over. It is very easy for the user to slide sideways, but they are stopped by a non-slip material on the side sections so that they do not slide out of the bed. The material also prevents the

user from sliding down the bed. When not in use, the WendyLett can be tucked in around the bed like a normal sheet, with the smooth surface in the centre of the bed. For users who need more help, WendyLett can be combined with the WendyLett2Way draw sheet or the WendyLett4Way sliding draw sheet.

WendyLett is available in several different versions and sizes.



#### Product overview WendyLett Sliding Sheet

Art. N	o. Product name	Fits nattress	Length	nchi widin	siding	surace colour	Functionality	Other	Sheet Sheet length Sliding zone
1609	WendyLett	80-90/31.5-35.4	100/39.4	200/78.7	60/23.6	White	Sliding sheet	-	Art. No. 1609
1614	WendyLett	80–90/31.5–35.4	140/55.1	200/78.7	60/23.6	White	Sliding sheet		Art. No
1629	WendyLett	80-90/31.5-35.4	100/39.4	200/78.7	60/23.6	Grey/white striped	Sliding sheet		Art. No
1634	WendyLett	80–90/31.5–35.4	140/55.1	200/78.7	60/23.6	Grey/white striped	Sliding sheet		Art. No
1641	WendyLett	90/36	200/78.7	90/36	70/27.6	Grey/white striped	Sliding sheet		Art. No
1639	WendyLett	105/41.3	200/78.7	200/78.7	70/27.6	Grey/white striped	Sliding sheet		Art. No
1651	WendyLett	105/41.3	200/78.7	105/41.3	80/31.5	Grey/white striped	Sliding sheet		Art. No. 1651
1667	WendyLett	120/47.2	100/39.4	220/86.6	100/39.4	Grey/white striped	Sliding sheet		Art. No
1668	WendyLett	120/47.2	140/55.1	220/86.6	100/39.4	Grey/white striped	Sliding sheet		Art. No. 1668
1669	WendyLett	120/47.2	200/78.7	220/86.6	100/39.4	Grey/white striped	Sliding sheet		Art. No. 1669
1661	WendyLett	120/47.2	200/78.7	120/47.2	95/37.4	Grey/white striped	Sliding sheet		Art. No. 1661
1671	WendyLett	140/55.1	200/78.7	140/55.1	110/43.3	Grey/white striped	Sliding sheet		Art. No. 1671
1681	WendyLett	-	200/78.7	365/143.7	70/27.6	Grey/white striped	Sliding sheet	Extra wide to allow for optional placing of sliding surface	Art. No. 1681
	al: Polyester, cott nstructions: Do	on, satin not use fabric softer	ner. Avoid tu	mble drying	to ensure	60-90°C 140-194°F	××	CEClass	1 medical

Care instructions: Do not use fabric softener. Avoid tumble drying to ensure optimum service life of the material.



# WendyLett2Way Draw Sheet WendyLett2Way is a draw sheet made from a material adapted for

WendyLett sliding sheets. Sliding takes place sideways, in the direction of the stripes, which means that the user will not slide down in the bed.

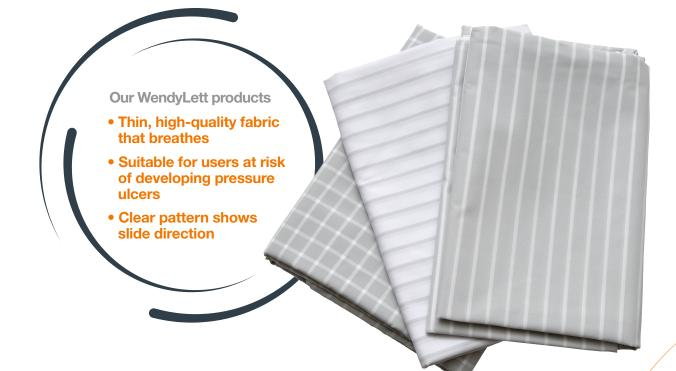
WendyLett2Way is placed on top of the WendyLett sliding sheet. The combination makes it easy for the care assistant to turn the user sideways. WendyLett2Way is available in several versions and sizes.



#### Product overview WendyLett2Way Draw Sheet

	o. oduct name	Fits mat	ress ath th	, utr		sutace neth	mality		
Art. N	Produce	Fitsinin	chi Length chi	Width	Stidte	non Colour	Functionality	Other	Slide direction
1620	WendyLett2Way	-	90/35.4	180/70.9	-	White	Draw sheet		Art. No.
1631	WendyLett2Way	-	100/39.4	200/78.7	-	Grey/white striped	Draw sheet		Art. No. 1631
1636	WendyLett2Way	-	140/55.1	200/78.7	-	Grey/white striped	Draw sheet		Art. No. 1636
	al: Polyester, cotton, structions: Do not		tener. Avoid tu	mble drying	to ensure		X X	Ce	Class 1 medical

Material: Polyester, cotton, satin Care instructions: Do not use fabric softener. Avoid tumble drying to ensure refiner the article life of the optimum service life of the material.



#### WendyLett4Way Sliding Draw Sheet WendyLett4Way is a sliding draw sheet that can be combined with a


WendyLett4Way is a sliding draw sheet that can be combined with a WendyLett sliding sheet to facilitate sliding both sideways and up/down in the bed, as the grid pattern indicates. WendyLett4Way is placed on top of the WendyLett sliding sheet.

The combination allows positioning in four directions and thereby facilitates

turning in bed, repositioning higher up in bed and minor repositioning while lying in bed, even with large, heavy or completely passive users. WendyLett4Way is available in many versions and sizes.



CE Class 1 medical device



#### Product overview WendyLett4Way Sliding Draw Sheet Silding Surface Fits mattress Product name Functionality Continchi Length Continent Continch Art. No. Width Colour Other Slide direction Art. No. 1657 140/55.1 190/74.8 10 2 x 7 handles 1657 WendyLett4Way Grey/white checked Sliding draw sheet Art. No. 1637 WendyLett4Way 140/55.1 200/78.7 Grey/white checked Sliding draw sheet Art. No. 1647 1647 200/78.7 200/78.7 Grey/white checked WendyLett4Way Sliding draw sheet Art. No. 1652 1652 WendyLett4Way 140/55.1 260/102.4 -Grey/white checked Sliding draw sheet Wider mattress

Material: Polyester, cotton, satin

 $\ensuremath{\textbf{Care}}$  instructions: Do not use fabric softener. Avoid tumble drying to ensure optimum service life of the material.



# WendyLean Pillow Case The patented, self-retracting handles are not the only

features of this pillowcase, but they are very handy when you need to help a user move higher up in bed or into a seated position at the edge of the bed. The underside of the pillowcase is made of smooth satin which makes it very easy both to position the pillow and to pull the pillow in under the shoulders for raising the upper body of the user. The stripes indicate in which direction sliding is facilitated.





#### Product overview WendyLean Pillow Case



Care instructions: Do not use rinsing agent. To ensure maximum material life, hang dry or tumble dry on low heat.



# EasyRoll Sliding Sheet White

The economic alternative to our WendyLett system. The difference is that EasyRoll is unlined and consists of a sliding surface laminated on a sheet. The EasyRoll system is available in numerous versions and sizes with various functions adapted to ensure you can find the best solution for your needs.





#### Product overview EasyRoll Sliding Sheet / White

Art. No.	Product name	Fits mattre	Length chinch	Width	Slidingsur	Colont Colont	Finctionality Other	Sheet Ingth Sliding zone
41801PS	EasyRoll Sliding Sheet	80/31.5	100/39.4	180/70.9	60/23.6	White	Sliding sheet	Art. No. 41801PS
41802PS	EasyRoll Sliding Sheet	80/31.5	140/55.1	180/70.9	60/23.6	White	Sliding sheet	Art. No. 41802PS
41803PS	EasyRoll Sliding Sheet	80/31.5	200/78.7	180/70.9	60/23.6	White	Sliding sheet	Art. No. 41803PS
41901PS	EasyRoll Sliding Sheet	90/35.4	100/39.4	200/78.7	60/23.6	White	Sliding sheet	Art. No. 41901PS
41902PS	EasyRoll Sliding Sheet	90/35.4	140/55.1	200/78.7	60/23.6	White	Sliding sheet	Art. No. 41902PS
41903PS	EasyRoll Sliding Sheet	90/35.4	200/78.7	200/78.7	60/23.6	White	Sliding sheet	Art. No. 41903PS
411051PS	EasyRoll Sliding Sheet	105/41.3	100/39.4	215/84.6	75/29.5	White	Sliding sheet	Art. No. 411051PS
411052PS	EasyRoll Sliding Sheet	105/41.3	140/55.1	215/84.6	75/29.5	White	Sliding sheet	Art. No. 411052PS
411053PS	EasyRoll Sliding Sheet	105/41.3	200/78.7	215/84.6	75/29.5	White	Sliding sheet	Art. No. 411053PS
411201PS	EasyRoll Sliding Sheet	120/47.2	100/39.4	230/90.6	90/35.4	White	Sliding sheet	Art. No. 411201PS
411202PS	EasyRoll Sliding Sheet	120/47.2	140/55.1	230/90.6	90/35.4	White	Sliding sheet	Art. No. 411202PS
411203PS	EasyRoll Sliding Sheet	120/47.2	200/78.7	220/86.6	90/35.4	White	Sliding sheet	Art. No. 411203PS

Material: Side sections: Cotton/polyester. Sliding surfaces: Duchesse (polyester) Material: Side sections: Cotton/polyester. Sliding surfaces: Duchesse (polyester) Care instructions: Do not use fabric softener. Avoid tumble drying to ensure optimum the of the surface of the surfac service life of the material.






ų

#### EasyRoll Sliding Sheet White/blue striped

The economic alternative to our WendyLett system. The difference is that EasyRoll is unlined and consists of a sliding surface laminated on a sheet. The EasyRoll system is available in numerous versions and sizes with various functions adapted to ensure you can find the best solution for your needs.





#### Product overview EasyRoll Sliding Sheet / White/blue striped


Art. No.	Product name	Fits matt	ress in Length	in Width	ni silding si confirm	nhace Colour	Functionality	Other	Sheet Ingth Sheet Ingth
418011	EasyRoll Sliding Sheet	80/31.5	100/39.4	180/70.9	50/19.7	White/blue striped	Sliding sheet		Art. No. 418011
418021	EasyRoll Sliding Sheet	80/31.5	140/55.1	180/70.9	50/19.7	White/blue striped	Sliding sheet		Art. No
418031R	EasyRoll Sliding Sheet	80/31.5	200/78.7	180/70.9	60/23.6	White/blue striped	Sliding sheet	Ĭ	Art. No. 418031R
419011	EasyRoll Sliding Sheet	90/35.4	100/39.4	190/74.8	60/23.6	White/blue striped	Sliding sheet		Art. No
419021	EasyRoll Sliding Sheet	90/35.4	140/55.1	190/74.8	60/23.6	White/blue striped	Sliding sheet		Art. No
419031	EasyRoll Sliding Sheet	90/35.4	200/78.7	190/74.8	60/23.6	White/blue striped	Sliding sheet		Art. No
419031R	EasyRoll Sliding Sheet	90/35.4	200/78.7	90/35.4	70/27.6	White/blue striped	Sliding sheet		Art. No. 419031R
4110511	EasyRoll Sliding Sheet	105/41.3	100/39.4	205/80.7	75/29.5	White/blue striped	Sliding sheet		Art. No. 4110511
4110521	EasyRoll Sliding Sheet	105/41.3	140/55.1	205/80.7	75/29.5	White/blue striped	Sliding sheet		Art. No. 4110521
4110531	EasyRoll Sliding Sheet	105/41.3	200/78.7	205/80.7	75/29.5	White/blue striped	Sliding sheet		Art. No. 4110531
4110531R	EasyRoll Sliding Sheet	105/41.3	200/78.7	105/41.3	85/33.5	White/blue striped	Sliding sheet		Art. No. 4110531R
4112011	EasyRoll Sliding Sheet	120/47.2	100/39.4	220/86.6	90/35.4	White/blue striped	Sliding sheet		Art. No
4112021	EasyRoll Sliding Sheet	120/47.2	140/55.1	220/86.6	90/35.4	White/blue striped	Sliding sheet		Art. No. 4112021
4112031	EasyRoll Sliding Sheet	120/47.2	200/78.7	220/86.6	90/35.4	White/blue striped	Sliding sheet		Art. No. 4112031

Material: Side sections: Cotton/polyester. Sliding surfaces: Duchesse (polyester) Care instructions: Do not use fabric softener. Avoid tumble drying to ensure optimum or ico life of the material Material: Side sections: Cotton/polyester. Sliding surfaces: Duchesse (polyester) service life of the material.

## EasyRoll Sliding sheet with Anti-slip edge

EasyRoll Sliding Sheet with Anti-slip edge has braking surfaces at the sides of the sliding surface reinforced with silicone to prevent the user from slipping out of the bed.

The sliding sheet is slipped onto the mattress and the elastic secures the sliding sheet around the mattress. Suitable for those with reduced mobility and/or severe pain since it gives good support when turning if you are lying directly on the sheet. Alternatively, use EasyRoll in combination with a draw sheet or a sliding draw sheet as a technical aid for healthcare professionals when turning/repositioning care recipients in bed.



Product overview EasyRoll Sliding Sheet with Anti-slip edge Sliding surface Product name Functionality Width Sheet Continent ength Continent Art. NO. Sheet length Colour other Sliding zone EasyRoll Sliding Sheet 90/35.4 100/39.4 180/70.9 50/19.7 Silicone braking surface 51901FAH White/blue striped Sliding sheet Art. No. 51901FAH with Anti-slip edge EasyRoll Sliding Sheet 90/35.4 140/55.1 180/70.9 50/19.7 White/blue striped 51902FAH Sliding sheet Silicone braking surface Art. No. 51902FAH with Anti-slip edge 519031RAH EasyRoll Sliding Sheet 90/35.4 200/78.7 90/35.4 70/27.6 White Sliding sheet Silicone braking surface Art. No. 519031RAI with Anti-slip edge Class 1 medical device Material: Side sections: Cotton/polyester. Sliding surfaces: Duchesse (polyester) Care instructions: Do not use fabric softener. Avoid tumble drying to ensure optimum service life of the material

EasyRoll Sliding Sheet with Barrier

EasyRoll Sliding Sheet with Barrier is bedded like a regular sheet directly on the bed, its bed sheets are embedded under the mattress for fixation. The slip sheet with liquid barrier is used when there is a risk of leakage. The barrier layer is fluid tight and prevents fluid from spreading to underlying bedding / mattress. Red marker stripes make it easier to check the sliding sheet is placed correctly.





Pro	Product overview EasyRoll Sliding Sheet with Barrier										
Art. No.	Product name	Fits mat	Length	chi Width	nchi Silding	surface nchi Colour	Functionality	Other	Slide direction		
42901PS	EasyRoll Sliding Sheet w Barrier	90/35.4	100/39.4	200/78.7	60/23.6	White/blue	Sliding Sheet w barrier		Art. No. 42901PS		
42902PS	EasyRoll Sliding Sheet w Barrier	90/35.4	140/55.1	200/78.7	60/23.6	White blue	Sliding Sheet w barrier	Q	Art. No. 42902PS		
Care inst	Polyester. Barrier: PU. Absorbent: ructions: Wash before first use.	. Do not dry c			Do not use		60-90°C 40-194°F ₩ ₩ ₩ ₩ ₩ ₩		s 1 medical		

softener. Avoid tumble drying to ensure optimum service life of the material.

#### EasyRoll 2way Drawsheet EasyRoll 2way Drawsheet is used in combination with EasyRoll Sliding Sheet. The draw sheet is placed directly on top of the sliding sheet, and the user lies on the draw sheet. The combination of the sliding sheet and the draw sheet is a very good aid for turning a care recipient who is in bed. By gripping the draw sheet and pulling it, the user can be moved into the desired position very easily. Product overview EasyRoll 2way Drawsheet Sidingsurface Product name Functionality Continchi Continent Length Confinction Width Art. No. Colour other Slide direction + Art. No. 2101S CE Class 1 medical device Material: Duchesse, Cotton/Polyester Care instructions: Wash before first use. Dry at max. 70°C.

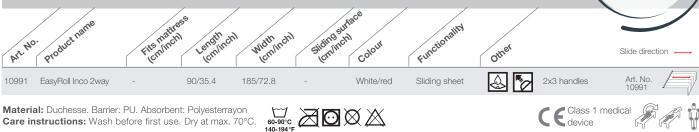
## EasyRoll Inco 2way Sliding sheet

EasyRoll Inco 2way Sliding sheet is an absorbent incontinence pad with a barrier layer that prevents leakage. In addition, the underside of the product has a low-friction coating (sliding fabric) that allows easy sliding in bed. This means it facilitates the turning of the patient for caregivers. The EasyRoll Inco 2way Sliding sheet consist of three handles on each side for best grip in lateral movement of the patient.

Product overview EasyRoll Inco 2way Sliding sheet








#### EasyRoll 4way Sliding Drawsheet


This sliding draw sheet is placed directly on top of a sliding sheet, with the sliding surfaces against each other. EasyRoll Sliding Draw Sheet is a technical aid for healthcare professionals for easy turning/repositioning of a user who is in bed. When turning the user, the sliding draw sheet is released from the mattress. The healthcare professional grips the sliding draw sheet by the user's hip and shoulder and makes sure that they fill their hands with fabric. Then, keeping their wrists straight, the healthcare professional transfers their weight to lean backwards. If there are two care assistants, the second can help by pressing down on the shoulder and hip on the opposite side and pushing. The user will then turn over. After turning, the sliding draw sheet is tucked in on both sides of the mattress.



Product overview EasyRoll 4way Sliding Drawsheet

Art. No	Product name	Fitsmat	ress chi Length Lennin	eni width	n) Sildings	utace ch Colour	Furctionality	other	Slide direction 🕂
4011S	EasyRoll 4way Sliding Drawsheet	-	140/55.1	210/82.7	-	White/blue	Sliding draw sheet		Art. No. 4011S
4011L	EasyRoll 4way Sliding Drawsheet	-	200/78.7	200/78.7	-	White/blue	Sliding draw sheet		Art. No. 4011L
4011S1	EasyRoll 4way Sliding Drawsheet	-	150/59.1	200/78.7	-	White/blue striped	Sliding draw sheet		Art. No. 4011S1
4111T	EasyRoll 4way Sliding Draw Sheet	-	140/55.1	115/45.3	-	White/blue	Sliding draw sheet (w. underlying bed tabs)	2 x 9 handles	Art. No. 4111T
4111LT	EasyRoll 4way Sliding Draw Sheet	-	200/78.7	115/45.3	-	White/blue	Sliding draw sheet (w. underlying bed tabs)	2 x 13 handles	Art. No. 4111LT
	I: Duchesse, Cotton/Polyester structions: Do not use fabric so	ftener. Was	h before fir	st use. Dry a	at max. 70	°C. 60-90°C		Class 1 medical	





EasyRoll Pillow Case EasyRoll pillow case (4303) with sliding surface has low friction sideways, which increases mobility in the neck and shoulders. It also gives lower friction on including the protect if from dirt and moisture, and it also functions as the back of the head and ears. EasyRoll pillow case w Barrier (4304) has a barrier layer on the inside to protect it from dirt and moisture, and it also functions as a mite barrier. The cover is reinforced by the pillow case being sealed with a zip. This pillow case has no sliding function.





#### Product overview EasyRoll Pillow Case Silding sufface Fits mathess Product name Functionality Width Continent anunna ann (cm/mch) Length Art. No. Colour Other Slide direction Art. No. 4303 4303 EasyRoll Sliding Pillow case 50/19.7 60/23.6 White Pillow case Sliding surface with low friction 50/19.7 60/23.6 Q Art. No. 4304 4304 EasyRoll Pillow case w Barrier White Pillow case Barrier layer

Class 1 medical device Material: 4303: Sliding surface: Duchesse (100% Polyester). Rear: Cotton/polyester. 4304: Barrier layer: Polyurethane. Area: Cotton jersey. ₩ <sup>60-90°C</sup> <sup>140-194°F</sup> → ♥ ♥ ♥ Care instructions: Do not use fabric softener. Wash before first use. Dry at max. 70°C.



# EasyRoll Underpad with bed tabs The EasyRoll Underpad sheet cover is used as an absorber in the bed

when the user is incontinent. The protection absorbs approx. 1-2 litres/m<sup>2</sup> and has a laminated barrier layer that prevents liquid seeping through to other bed linen. The sheet cover is strong and very suitable for use when turning/ repositioning patients in bed. When moving/positioning

users, grip the absorption part since the side sections are not suitable for pulling and repositioning. When used



together with a sliding sheet, an excellent product combination of aids for incontinence and repositioning is achieved.



#### Product overview EasyRoll Underpad with bed tabs

/	name	attress	10			surface neth Colour	ainy		
Art. No.	Product name	Fisnatrass Finninchi	Length	Nidth Remin	sliding Icmli	Colour	Functionality	Other	Barrier layer
80011B	EasyRoll Underpad	80-90/31.5-35.4	80/31.5	180/70.9	-	White/Pale green	Sheet cover with bed tabs		Art. No. 80011B
80011P	EasyRoll Underpad	80-90/31.5-35.4	80/31.5	180/70.9	-	White/Pale green	Sheet cover with bed tabs	Q	Art. No. 80011P
80011-1	EasyRoll Underpad	80-90/31.5-35.4	85/33.5	180/70.9	-	White/Pale green	Sheet cover with bed tabs	Q	Art. No. 80011-1
80011PL	EasyRoll Underpad	80-90/31.5-35.4	90/35.4	210/82.7	-	White/Pale green	Sheet cover with bed tabs	<u>م</u>	Art. No. 80011PL
80011PS	EasyRoll Underpad	90/35.4	70/27.6	190/74.8	-	White/Pale green	Sheet cover with bed tabs	I A A A A A A A A A A A A A A A A A A A	Art. No. 80011PS
	Bed surface: CottonPoly			·			60-90°C 140-194°F ∠ ⊙ ∞ ∞	Ce	Class 1 medical device

#### Material:

80011P: Bed surface : Polyester; Barrier: PU; Absorbent: Polyester

80011-1: Bed surface: CottonPolyester; Barrier: PU; Absorbent: Polyester.

80011PL: Bed surface: Polyester; Barrier: PU; Absorbent: Polyester

80011PS: Bed surface: Duchesse, CottonPolyester; Barrier: PU; Absorbent: PolyesterRayon

Care instructions: Can be tumble dried at 70°C. Do not dry clean. Do not use bleach. Do not use fabric softener.




## EasyRoll Underpad with bed tabs /extra protection

The EasyRoll Underpad sheet cover is used as an absorber in the bed when the user is incontinent. This model have extra absorbing functionality. The sheet cover is strong and very suitable for use when turning/repositioning patients in bed. When used together with a sliding sheet, an excellent product combination of aids for incontinence and repositioning is achieved.



Product overview EasyRoll Underpad with bed tabs/extra protection




Care instructions: Can be tumble dried at 70°C. Do not dry clean. Do not use bleach. Do not use fabric softener.

## EasyRoll Underpad without bed tabs

Sheet covers are used as absorbent protection in the bed for occupants who are incontinent. The protection absorbs approx. 1-2 litres/m<sup>2</sup> and has a laminated barrier layer that prevents liquid seeping through to other bed linen. The sheet cover is strong and very suitable for use when turning/ repositioning patients in bed. When moving/positioning users, grip the absorption part since the side sections are not suitable for pulling and repositioning. When used together with a sliding sheet, an excellent product combination of aids for incontinence and repositioning is achieved. By virtue of the

sheet cover's high absorption capability, the user experiences a better sense of dryness since the product rarely works at maximum absorption.





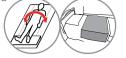
Care instructions: Can be tumble dried at 70°C. Do not dry clean. Do not use bleach.

## EasyRoll Underpad with Sliding sheet

The EasyRoll Underpad with Sliding sheet is used in the same way as the EasyRoll Underpad, but has ergonomic side sections and is used for protection in the bed for those with incontinence and as an aid when repositioning. The protection absorbs approx. 1-2 litres/m<sup>2</sup> and

has a laminated barrier layer that prevents liquid seeping through to other bed linen. The Underpad is strong and very suitable for

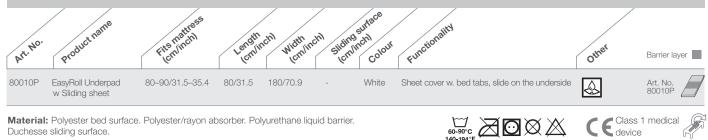
use when turning/repositioning patients in bed.



The sliding surface on the bottom gives an excellent product combination of aids for incontinence and repositioning.



Product overview EasyRoll Underpad with Sliding sheet



Care instructions: Can be tumble dried at 70°C. Do not dry clean. Do not use bleach. Do not use fabric softener.

#### EasyRoll Mattress protector

Mattress protectors protect your mattress from moisture in the event of e.g. incontinence, or from mites, or just act as general protection for the mattress/the mattress overlay. The mattress protector has a barrier layer on the bottom to prevent moisture from seeping through, and this also functions as a mite barrier.



#### Product overview EasyRoll Mattress protector

Art. NO.	Product name	Fits mat	ress thi Length chi	Width	Sliding	surface neth Colour	Functionality	Other	
90.200J01	EasyRoll Mattress protector	90/35.4	200/78.7	90/35.4	-	White	Mattress cover		Art. No. 90.200J01
105.200J01	EasyRoll Mattress protector	105/41.3	200/78.7	105/41.3	-	White	Mattress cover		Art. No. 105.200J01
120.200J01	EasyRoll Mattress protector	120/47.2	200/78.7	120/47.2	-	White	Mattress cover		Art. No. 120.200J01



## Making everyday life easier

#### More than 30 years in the service of simplicity

Handicare's unique easy transfer concept is the market's widest and most complete range of clever, easy-to-use and safe assistive devices for all types of patient transfers and manual handling requirements.

The philosophy behind the concept is focused on the prevention and reduction of occupational injuries while allowing users to experience a greater sense of independence and dignity. Through a unique combination of training and a complete range of efficient transfer aids, we offer improvement of both work environment and quality of care, while also achieving significant cost savings.

#### **Designed and produced by Handicare**

For more than 30 years, Handicare has offered simple solutions with great results, and an easier everyday life for both users and personnel in the care sector. From 1984–2010 under the name of RoMedic and, as of 1 January 2011, under the name of Handicare.

Handicare offers solutions and support to increase the independence of disabled or elderly people as well as to make things more convenient for those who are caring for them.

The Handicare Group is one of the leading healthcare companies in Europe with its own manufacturing organisations and sales companies in Norway, Sweden, Denmark, Germany, the Netherlands, Great Britain, France, China, Canada and the USA. Handicare's products are also distributed by partners in more than 40 countries worldwide. Our wide range of high-quality products includes a complete easy transfer system and other patient handling aids, stairlifts and bathing and toileting products.



Torshamnsgatan 35, SE-164 40 Kista, Sweden Tel.: +46 (0)8-557 62 200 Fax: +46 (0)8-557 62 299 www.handicare.com info@handicare.se 82 First Avenue Pensnett Estate, Kingswinford West Midlands DY6 7FJ United Kingdom Tel.: +44 (0)1384-408700 Fax: +44 (0)1384-408755 www.handicare.co.uk enquiries@handicare.co.uk Weteringweg 9, 2641 KM Pijnacker, The Netherlands Tel.: +31 (0)15 369 54 40 Fax: +31 (0)15 369 71 64 www.handicare.com/nl info.LS@handicare.com 10888 Metro Court St. Louis, MO 63043 United States Tel. + 1 314.692.9135 Fax: +1 314.692.7858 Toll-free: 1.866.891.6502 www.handicare.com/us sales.us@handicare.com